

LIGHTS ON

WORD SEARCH PUZZLE

ACCENTS

AUTO

BACKUP

BRIGHT

BUILDING

BULB

CEILING

CHROME

COLOR

DASHBOARD

DOME

DOOR

DRIVEWAY

DULL

FIXTURE

FROSTED

LAMP

PANEL

PARKING

PASTELS

PATHWAY

SECURITY

SIGNAL

SOCKET

STREET

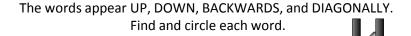
SWITCH


TIMER

WALL

WRITING

0 Y Q Ν Ι K R Α Ρ Ρ \bigcirc R S В R Ι G Η Т M Μ M G Q Α Ρ J C S Ρ Α Т Η M Α Υ F Α Ν Ν Η Α F Υ L 0 Τ U Α В R T, Ι Τ \mathbf{F}_{i} В ZΙ Α Р U K C Α В L R L Α 0 D Т S \mathbf{L} Χ M C C \mathbf{E} Ν Υ L \mathbf{E} Α Α М Т G Р \mathbf{E} В \mathbb{C} M В \mathbf{E} R Т G Ι \mathbf{E} IJ Α IJ VIJ Η \Box K 0 Ι \mathbf{F} Ν IJ Τ Ν S S R Ι L R C 0 R D Ι В Ι R L Τ Τ \mathbf{E} \mathbf{E} R В 0 K L Ρ Α D U Μ W G D S C Ι V \mathbf{E} Ι S Α \mathbf{E} M Ν М Ν L M Р \mathbf{E} T. \mathbf{L} IJ \Box \mathbf{E} R Т Υ Ι G S S M Α R 0 L 0 K M Т Т Ι S \bigvee S Η Η S Η F \Box R Α 0 В Α





© 2022 Jodi Jill Not for Resale. Cannot be reposted online. Feel free to copy on paper and share! www.puzzlestoplay.com



LIGHTS ON

WORD SEARCH PUZZLE

ACCENTS

AUTO

BACKUP

BRIGHT

BUILDING

BULB

CEILING

CHROME

COLOR

DASHBOARD

DOME

DOOR

DRIVEWAY

DULL

FIXTURE

FROSTED

LAMP

PANEL

PARKING

PASTELS

PATHWAY

SECURITY

SIGNAL

SOCKET


STREET

SWITCH

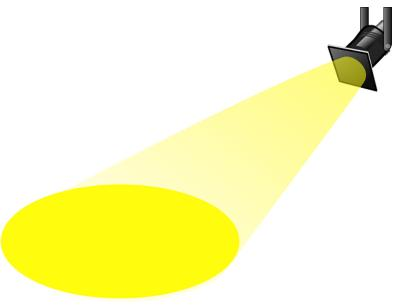
TIMER

WALL

WRITING



The words appear UP, DOWN, BACKWARDS, and DIAGONALLY. Find and circle each word.



© 2022 Jodi Jill Not for Resale. Cannot be reposted online. Feel free to copy on paper and share! www.puzzlestoplay.com