

WHITTLING

WORD SEARCH PUZZLE

ART
BALANCE
BLADES
CARVE
CHIPS
CHISEL
CLOCK
CROSS
CUT

DIMENSIONS DISPLAY FEATURES

KNIFE

OUTLINE

PAINT

PATTERN

PENCIL

POPULAR

SAW

SHAPE

SHAVINGS

SKILL

STAIN

STONE


VARNISH

WAX

WOOD

Р K Ν Ι F \mathbf{E} Α L R Ρ Ρ K S R B \mathbf{L} 0 \mathbf{E} \bigvee R \Box S Ι S Y Α T, Ρ Ι D K E Ι Η Ν Η R T, M S Α L M \bigcirc V Μ R M V Α Μ \mathbf{L} \mathbf{L} Ι \mathbf{E} 0 Α Α C Ν \mathbf{E} Ρ Ι IJ G Χ CР Т CIJ R Ν Ν \mathbf{E} Ν \mathbf{E} S IJ Р Τ. S Т Т M Ν L Ν R R \mathbf{F} Ν Α T, 0 Ι \mathbf{F} Η S Ι А U Ι Α IJ \square Р Ι Ι Р 0 \bigvee \bigvee Τ Τ Ρ Α А 0 S K Χ Т M N Ν Ν D Р Α Ι Α \bigcirc T, Т В Η Η \mathbf{E} D X \mathbf{E} \mathbf{E} D Р R В S В Т \bigcirc Ν \mathbf{E} F \mathbf{L} ZS K R

The words appear UP, DOWN, BACKWARDS, and DIAGONALLY. Find and circle each word.

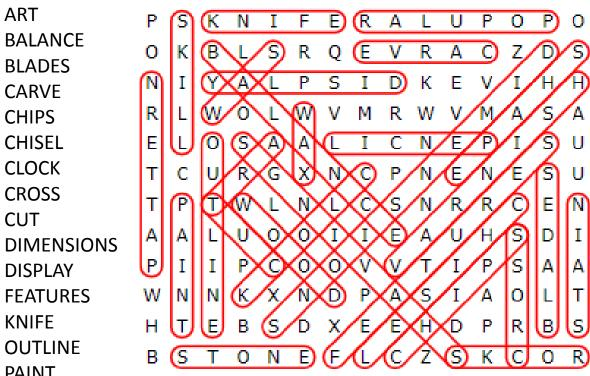


© 2022 Jodi Jill Not for Resale. Cannot be reposted online. Feel free to copy on paper and share! www.puzzlestoplay.com

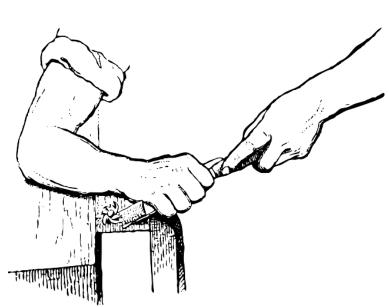


WHITTLING

WORD SEARCH PUZZLE



The words appear UP, DOWN, BACKWARDS, and DIAGONALLY.
Find and circle each word.



PAINT
PATTERN
PENCIL
POPULAR
SAW
SHAPE
SHAVINGS
SKILL
STAIN
STONE

VARNISH

WAX

WOOD

© 2022 Jodi Jill Not for Resale. Cannot be reposted online. Feel free to copy on paper and share! www.puzzlestoplay.com